

Classification of the fire resistance according to EN 13501-2:2007+A1:2009 of a non-loadbearing glazed partition with AGC glazing, type Pyrobelite 10, mounted in a timber window frame

Report no. 2014-Efectis-R000958

Sponsor AGC GLASS EUROPE

4, Avenue Jean Monnet B-1348 Louvain-la-Neuve

**BELGIUM** 

Prepared by Efectis Nederland BV

Notified body no. 1234

Author(s) L. Schimmer - Herder BBE

Dr. G. van den Berg, M.Sc.

Project number 2014405

Date of issue January 2015

Number of pages 15



#### INTRODUCTION

This classification report defines the classification assigned to a non-loadbearing glazed partition, consisting of 6 glass panes of type Pyrobelite 10, from AGC mounted in a timber window frame in accordance with procedures given in:

- EN 13501-2:2007+A1:2009: Fire classification of construction products and building elements - Part 2: Classification using data from fire resistance tests, excluding ventilation services.

#### 2. SPONSOR AND MANUFACTURER

Sponsor and manufacturer glass panes	Manufacturer window frame
AGC Glass Europe	Husniaux et Fils SPRL
4, Avenue Jean Monnet	Rue Chausteur 138
B-1348 Louvain-la-Neuve	6042 Lodelinsart
Belgium	Belgium

#### 3. DETAILS OF CLASSIFIED PRODUCT

## 3.1 GENERAL

The investigated construction was a glazed partition consisting of:

- Meranti timber window frame from Huniauw & Fils SPRL;
- Glass panes of type "Pyrobelite 10" from AGC Glass Europe.

## 3.2 SUPPORTING CONSTRUCTION

The supporting construction was an aerated concrete wall with a thickness of 150 mm (density  $650 \text{ kg/m}^3$ ). The dimensions of the aperture were:  $3000 \times 3000 \text{ mm}$  (w x h).

## 3.3 PARTITION

## 3.3.1 Fixing of partition in supporting construction

Specifications	
Location of fixing	Around the perimeter of the window frame
Fixing of partition with	Screws, steel
Dimensions of fixings	Ø 10 x 112 mm
Position of fixings top and bottom	c.t.c. distance 445 - 450 mm 120 mm from the corners
Position of fixings vertical edge	c.t.c. distance 445 - 450 mm 135 mm from the corners



# 3.3.2 Supporting blocks of timber window frame

Specifications	
Location of supporting blocks	On bottom of window frame only, between timber window frame and concrete inner frame
Туре	Promatect-H
Dimensions	65 x 100 x 30 mm (w x I x t)
Position	c.t.c. distance 0.8 m, 0.2 m from the corners of the window frame

## 3.3.3 Insulation

Specifications	
Location of insulation material	At the perimeter of the window frame, between timber window frame and concrete inner frame
Manufacturer	Promat
Туре	Promaglaf HTK 1100
Density	96 kg/m³
Thickness	19 mm



Specifications	
Location of insulation material	Free edge
Manufacturer	Rockwool
Туре	SL 970
Density	115 kg/m³
Thickness	40 mm

## 3.3.4 Timber window frame

Specifications	
Overall dimensions timber frame	2940 x 2960 x 71 mm (w x h x t )
Manufacturer timber frame profiles	Husniaux & Fils SPRL
Material	Meranti timber, density 550 kg/m <sup>3</sup>
Dimensions profiles	71 x 33 mm (w x h)
Type of assembly	Screws
Туре	R2 Plus Flachsenkkopf TX 25
Dimensions of screws	Ø 5 x 60 mm (w x I)
Position screws	Joints between mullions and transoms and in horizontal joint between framing members
c.t.c. distance screws in framing members	150 mm, staggered
Edge cover of glass panes	22 mm

## 3.3.5 Glass panes

Specifications	
Manufacturer	AGC Glass Europe
Туре	Pyrobelite 10
Total thickness	11.0 ± 1 mm
Dimensions glass panes	Glass pane 1: 2864 x 1000 mm (w x h) Glass pane 2: 1000 x 1808 mm (w x h) Glass pane 3 and 5: 800 x 876 mm (w x h) Glass pane 4 and 6: 952 x 876 mm (w x h)



Weight glass panes	Glass pane 1: 71.5 kg Glass pane 2: 45.25 kg Glass pane 3 and 5: 17.5 kg Glass pane 4 and 6: 20.75 kg
Stamp Pyrobelite 10	Stamps positioned at the right bottom corner or left upper corner (seen from the exposed side). The stamps are readable on the exposed side.

## 3.3.6 Glass make-up (seen from the exposed side)

Specifications	
1 <sup>st</sup> Layer: glass	Float glass, 3 mm
2 <sup>nd</sup> Layer: intumescent layer	Intumescent layer, 1.95 mm ± 0.5 mm
3 <sup>rd</sup> Layer: glass	Float glass, 6 mm

## 3.3.7 Glazing beads

Specifications	
Location of glazing beads	Both exposed side and unexposed side
Material	Meranti, density 550 kg/m³
Dimensions	25 x 27 mm (w x h)
Mounting of glazing beads	Screws, steel
Dimensions screws	Ø 4.5 x 50 mm (w x h)
C.t.c. distance screws, horizontal beads	215 mm, 290 mm from the corners of the window frame
C.t.c. distance screws, vertical beads	240 mm, 285 mm from the corners of the window frame

## 3.3.8 Glass supports

Specifications	
Location: setting blocks	Bottom of glass panes
Material	Timber
Dimensions	11 x 70 x 5 mm (w x I x t)
Position	90 mm from the corners of the window frame



# 3.3.9 Sealing materials

Specifications	
Location: ceramic tape	Between glazing beads and glass panes, at both the exposed and unexposed side
Manufacturer	Superwool
Туре	X607
Dimensions	20 x 5 mm (w x t)

Specifications		
Location: sealant	At both exposed and unexposed side, between glazing beads and glass panes, around the perimeter of the glass pane	
Manufacturer	Dow Corning	
Туре	Firestop 700	



## 4. MANUFACTURING OF THE CONSTRUCTION

Efectis Nederland BV	Supplying test frame
AGC Glass Europe	<ul><li>Production of the fire resistant glass panes</li><li>Mounting of the window profiles and glass panes</li></ul>
Husniaux & Fils SPRL	Production of timber window frame

The materials and components used were inspected during assembly on the basis of the supplied drawings and data. Efectis Nederland BV was not involved in the production and sampling of the components.

## 5. TEST REPORT & TEST RESULTS IN SUPPORT OF CLASSIFICATION

## 5.1 TEST REPORTS AND EXAP REPORTS

Name of laboratory	Name of sponsor	Report no.	Test method
Efectis Nederland BV	AGC GLASS EUROPE 4, Avenue Jean Monnet B-1348 Louvain-la-Neuve Belgium	2014-Efectis- R000957 Test date: 10.11.2014	EN 1364-1:1999
Efectis Nederland BV	AGC GLASS EUROPE 4, Avenue Jean Monnet B-1348 Louvain-la-Neuve Belgium	2014-Efectis- R001057 Date: January 2015	EN 15254-4:2008 +A1:2011

## 5.2 TEST RESULTS

Criterion	Time of reaching a criterion acc. to EN 1364-1, measured from the start of the test		
	Time [minutes]	Test result	
Integrity (E) - Cotton pad - Gap gauges	45	Not applied*	
- Ø 6 mm	45 Failure		
- Ø 25 mm	45 Not applied*		
- Flames longer than 10 sec	45	45 No failure*	
Heat radiation (W)		No failure (5.8 kW/m² at 45 minutes)	
*End of integrity E because of a gap appeared > 6 mm, length > 150 mm.			
The heating was terminated after 45 minutes after consulting the client.			



## 5.3 EXAP RESULTS

Maximum sizes according to EN 15254-4:2008+A1:2011 for the following classifications				
Classification		Extended glass size (portrait)	Extended glass size (landscape)	Extended element size
EW 30	Area (m²)	≤ 2.19	≤ 3.47	endless
	Width (mm)	≤ 1200	≤ 3436	endless
	Height (mm)	≤ 2169	≤ 1200	≤ <b>35</b> 52

#### 6. CLASSIFICATION

## 6.1 REFERENCE OF CLASSIFICATION

This classification has been carried out in accordance with:

- clause 7 of EN 13501-2:2007 + A1:2009.

#### 6.2 CLASSIFICATION

A non-loadbearing partition consisting of 6 glass panes of type Pyrobelite 10, from AGC, mounted in a Meranti timber window frame is classified according to the following combinations of performance parameters and classes as appropriate. No other classifications are permitted based on the test evidence mentioned in clause 4.1.

# Fire resistance classification: E 30 EW 30



#### FIELD OF DIRECT APPLICATION

This report details the method of construction, the test conditions and the results obtained when the specific element of construction described herein was tested following the procedure outlined in EN 1363-1, and where appropriate EN 1363-2. Any significant deviation with respect to size, constructional details, loads, stresses, edge or end conditions other than those allowed under the field of direct application in the relevant test method is not covered by this report.

#### 7.1 PERMITTED CHANGES

The results of the fire test are directly applicable to similar constructions where one or more of the changes listed below are made and the construction continues to comply with the appropriate design code for its stiffness and stability. Other changes are not permitted.

- Decrease in the linear dimensions of panes;
- Change in the aspect ratio of the panes, provided that the largest dimension of the pane and its area are not increased;
- Decrease in the distance between timber mullions;
- Decrease in distance between fixing centres;
- Increase in the dimensions of the framing members;
- Allowances for expansion if none were incorporated in the test specimen;
- Change in the angle of installation of up to 10° from the vertical.

#### 7.2 EXTENSIONS OF HEIGHT

Increase of the element height above the tested height is not allowed.

#### 7.3 EXTENSIONS OF WIDTH

Increase of the element width above the tested width is allowed.

#### 7.4 SUPPORTING CONSTRUCTIONS

The result of a fire resistance test of a glazed wall tested directly mounted in the test frame, is applicable to any other supporting construction, within the same type (high density rigid) that has a greater fire resistance.

#### 8. LIMITATIONS

This classification report does not represent any type approval or certification of the product.

L. Schimmer - Herder BBE Project leader fire resistance Dr. G. van den Berg M.Sc. Senior project leader fire resistance



## 9. FIGURES

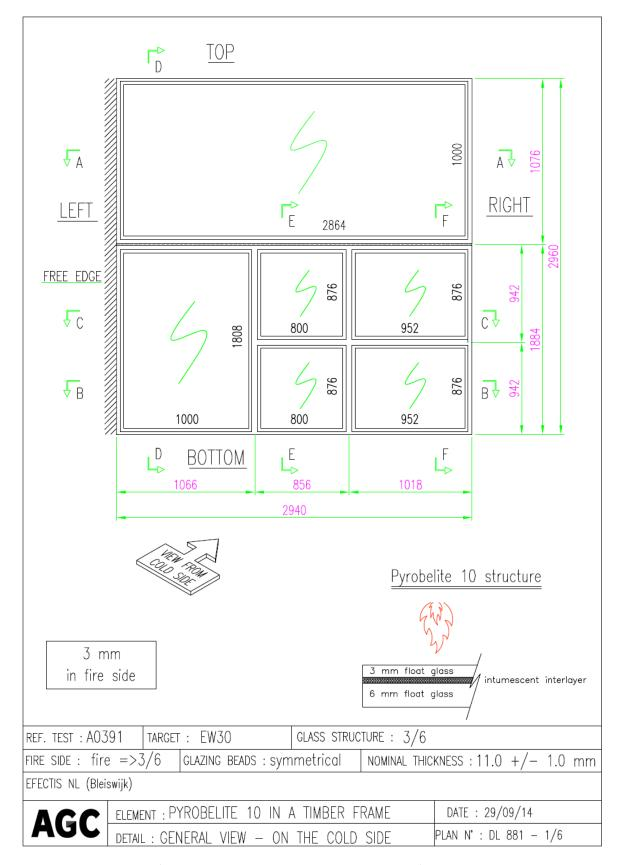


Figure 1 Overview (seen from unexposed side of test specimen)

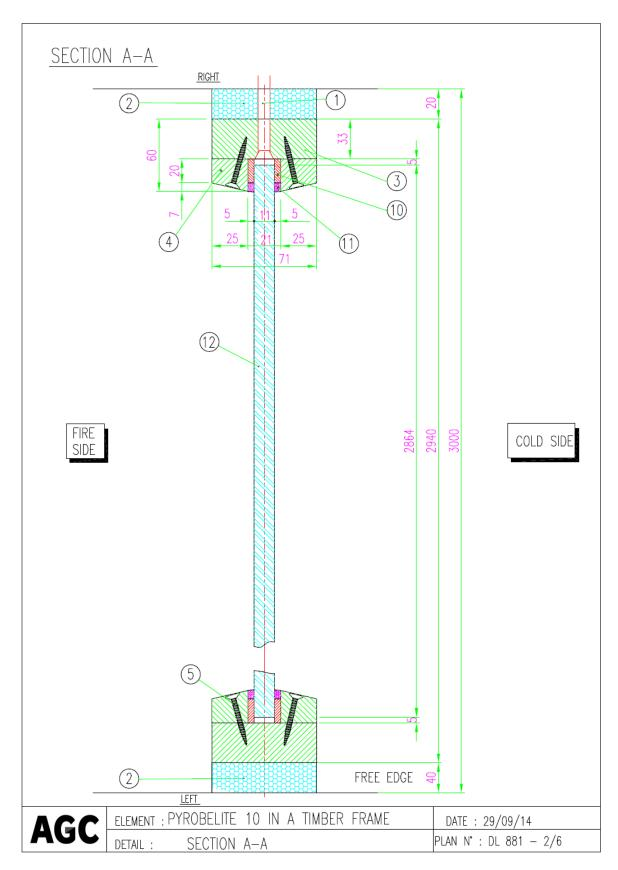


Figure 2 Horizontal section A-A



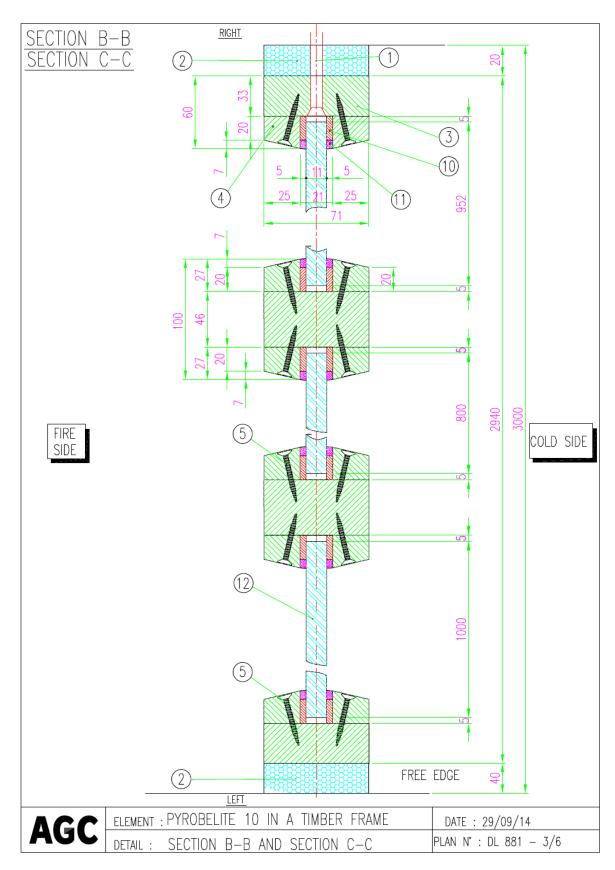


Figure 3 Horizontal section B-B and section C-C

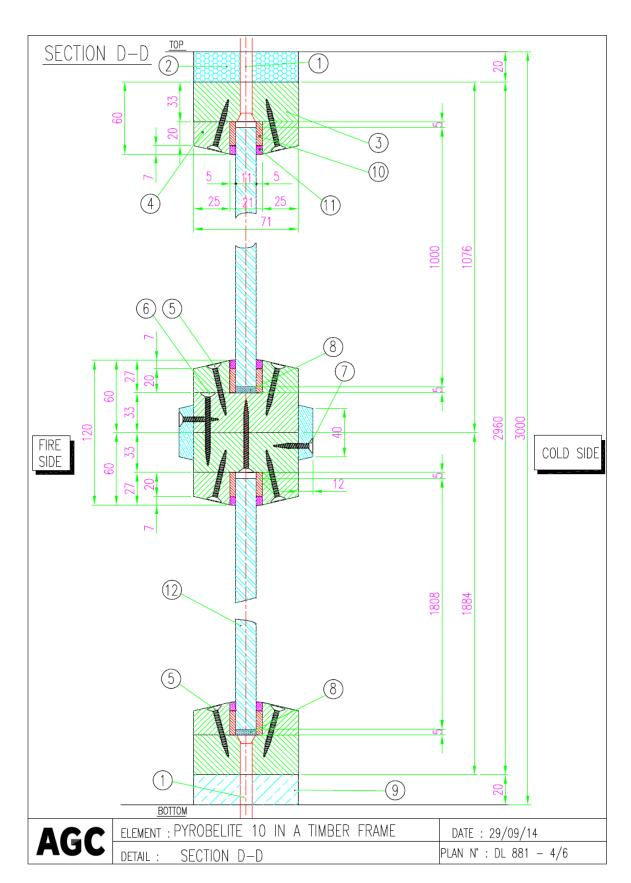


Figure 4 Vertical section D-D

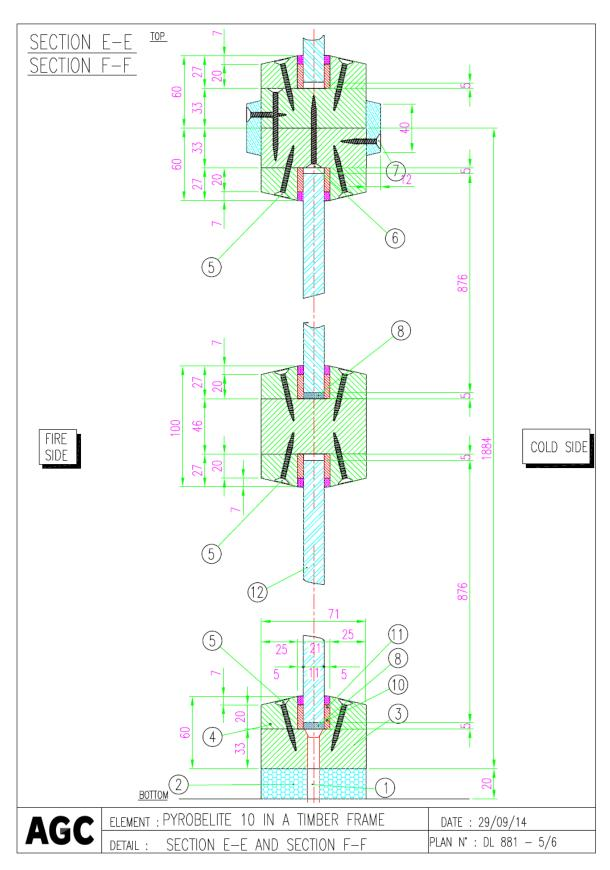


Figure 5 Vertical section E-E and section F-F



ITEM	COMPONENT
1	Fixing: Hilti 100 HT - Ø10x112 mm
2	Thermal Insulation Promat Promaglaf HTK1100 — 96 kg/m3
3	Hardwood frame : Meranti
4	Hardwood glazing beads : Meranti
5	Steel screw Ø4.5x50 mm
6	Steel screw Ø5x60 mm — Fixing for modules
7	Steel screw Ø3.5x35 mm
8	Setting Block: (L)70 mm x (W)11mm x (H)5 mm
9	Setting Block: (L)100 mm x (W)71mm x (H)20 mm
10	
11	Ceramic paper : 20x5 mm — Superwool X607 Neutral Silicone : Dow Corning — Firestop 700
12	PYROBELITE 10 (3/6)

ACC	ELEMENT : PYROBELITE 10 IN A TIMBER FRAME	DATE : 29/09/14
AGC	DETAIL: DESCRIPTION OF COMPONENTS	PLAN N°: DL 881- 6/6

Figure 6 Parts list